



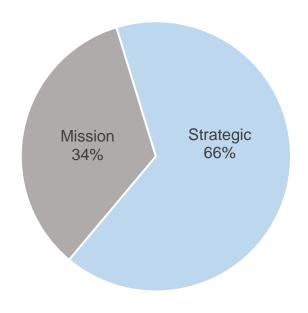
MEMORIAL Health Forward>>>



MHS Community Relations - FY23 Q2 Summary

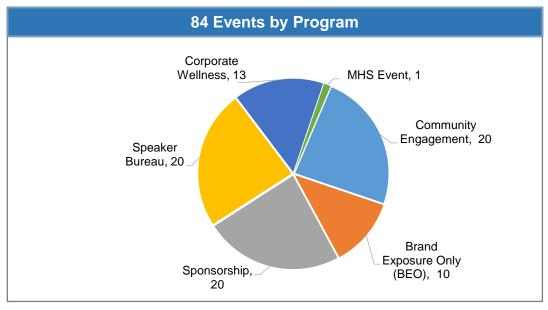
	Activities	Attendees
Sponsorships & Events: Service Line Booths, Health Fairs, Inhouse events	51	24,591
Corporate Wellness: Employee prevention program - health education, lectures & screenings	13	980
Speakers Bureau Engagements: Community-based & civic organizations	26	2,535
Community Engagement Events	30	11,703
TOTAL FY23 Q2 FY23 YTD	120 323	39,809 140,659

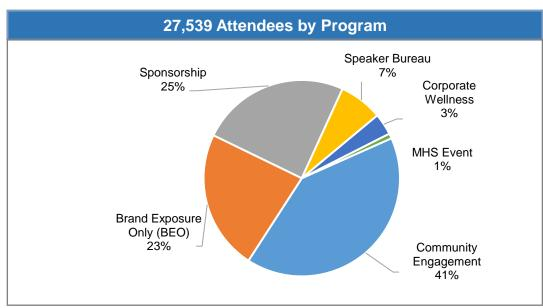


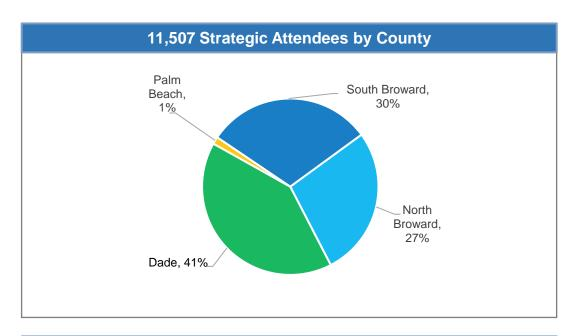


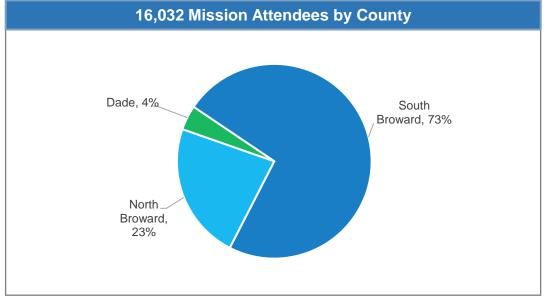
- 40 Mission SDoH
- 80 Service Line & Sponsorship Events

MHS Community Engagement - FY23 Q2

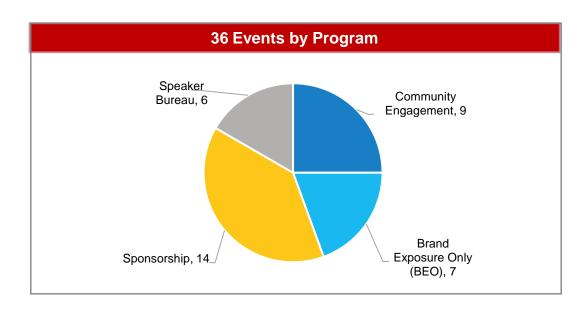


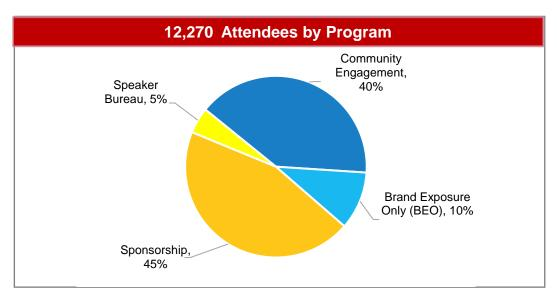


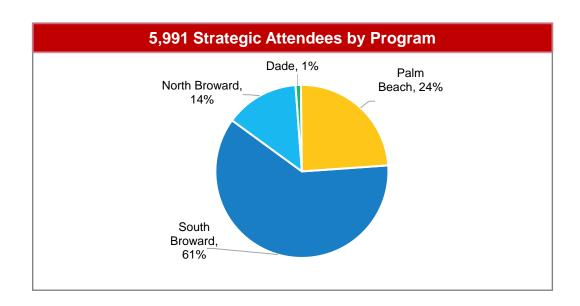


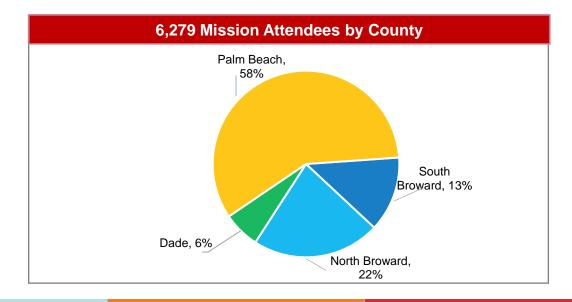


JDCH Community Engagement – FY23 Q2









American Diabetes Assoc.



- Vedner Guerrier (Exec Walk Chair) and Comm. Basulto rallied MHS in support of the 2022 walk
- Robust discussions around diabetes
 prevention and management were taking
 place while the attendees received their
 BP, fitness demonstrations and body fat
 analysis screenings

Advancing Sickle Cell Advocacy Project: Wellness in the Park





- Drs. Goldman, Katz and Anderson-Rhodes were out in the community to bring more awareness and support for Sickle Cell
- This partnership will help our future growth as we expand services within Memorial

Zero Prostate Cancer Run/ Walk



- MCI and Urology teamed up to showcase the seamless and integrated care patients receive at Memorial
- Preventative care with urology screenings was discussed and led into care and treatment options following a diagnosis
- Drs. Pico, Silberstein and Dubin attended with family members to participate and represent clinical team

City of Sunrise: Sleep for Seniors

- Dr. Ashwin Mehta engaged seniors in a discussion around the health benefits of proper sleep, including:
 - how sleep impacts heart and brain health
 - how certain integrative practices assist with better sleep/overall health


"Sleep is like a symphony orchestra and our brain is the conductor"

- Dr. Mehta



Corporate Wellness Health Education: Women's Health

- Drs. Del Pino-White and Santos connected with the staff at Bank United about preventative care for women's overall health
- The staff gained perspective on how annual screenings and prioritizing mental health can positively impact your overall health in avoiding physical diseases
- The core message stressed the importance of listening to your body-YOU are the one that knows it best





MHS Community Relations – Corporate Wellness

ORGANIZATION	VISITS	ТОРІС	SPEAKER(S)	# STAFF	HEALTH PLAN	COUNTY
American Express	1	Stroke and Heart	Drs. Norman Ajiboye and Paola Casanova	2700	UnitedHealthcare, Aetna	Broward
Danie Haita d	0	Women's Preventative and Mental Health	Drs. Santos and Del Pino- White	4500	I I de la la companya de la companya	Broward
Bank United 2		Breast Cancer - Now What- Journey Of A Patient Navigator	Carolina Figueredo	1500	UnitedHealthcare	Dade
Broward College	1	Know Your Numbers	Dr. Perla Del-Pino White	250	Cigna	Broward
City of Miramar	1	Adult Health, Breast Cancer, Overall Health	NA	750	Aetna	Broward
City of Pompano Beach	1	Employee Health Fair	NA	750	Florida Blue	Broward
FIU	2	Eating for Happiness	Jenene Connelly		Actor Author El Divo	Dodo
FIO	2	MCI Cancer Screenings	Dr. Omar Llaguna	11,400	Aetna, AvMed, FL Blue	Dade
Great Healthworks	1	Preventative Care & Mental Health	Dr. Sarah Rosanel and Gretchen Haddad	250	Aetna	Broward
South Florida Water	2	Sun Safety	Dr. Omar Llaguna	1000	Ciana	Dalm Dagah
Management District	2	Employee Health Fair	NA	1000	Cigna	Palm Beach
Town of Davie	1	Genetics	Lisa Saintil and Tammy Adar	750	UnitedHealthcare	Broward
Tropical Financial	1	Employee Health Fair	NA	166	UnitedHealthcare	Broward

Total Employed: 19,516

JDCH Special Needs & Inclusion Fair







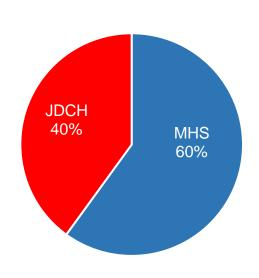
- Tremendous MHS commitment and collaboration to meet the needs of some of our most deserving community members
- 500 families and community partners attended this invaluable resource fair to gain information, assistance and support and enjoy tailored entertainment
- Over 50 community agencies, vendors and support resources participated

"My son has attended the fair for many years. He was once very shy, but now has the courage to sing in front of crowds!"

Grateful Mom

MHS Community Relations – Mission Initiatives

Social Determinants of Health (SDoH) Partnerships



- 40 SDoH Partner Activities
- 80 Service Line & Sponsorship Events

Economic Stability	Health Care Access and Quality	Mental Health
Broward Partnership	Bowtie Kids	Broward Mental Health Summit
Children's Services Council	Broward Gold Coast Down Syndrome	with BSO
Flipany (Access to Food)	Lights of Hope	Dreamcatchers for the Soul -
Hope for Society Foundation	Kids of Love	Foundation
OIC of So FL		South Florida Wellness Network
SOS Children's Villages		The Healing Arts Institute
Urban League		
Education Access and Quality	Neighborhood and Built Community	Social and Community Context
Junior Achievement of So FI	Designers & Creative Teams –	Girl Scouts of Broward
Leadership Broward Foundation	Against Violence	Hispanic Woman of Distinction
Leadership Broward Foundation Love Our Nation	Against Violence Flamingo Gardens	Hispanic Woman of Distinction Prestige Club of Broward
·		·
Love Our Nation	Flamingo Gardens	Prestige Club of Broward
Love Our Nation National Diversity Council	Flamingo Gardens	Prestige Club of Broward Young Woman Cristian Assoc-
Love Our Nation National Diversity Council	Flamingo Gardens	Prestige Club of Broward Young Woman Cristian Assoc-
Love Our Nation National Diversity Council	Flamingo Gardens	Prestige Club of Broward Young Woman Cristian Assoc-

MISSION INITIATIVES: 5th Annual Broward Mental Health Summit

- The event brought together 800 of South Florida's mental health providers/ community members to discuss and examine the current issues relating to mental health trends and challenges in Broward County
- Drs. Mehta, Tucker, Kumar and Tim Curtin presented an overview of Community and Behavioral Health Services Memorial provides to its community
- Tim Curtin moderated the breakout session titled Reaffirm which included LaTanya Forbes, RN, director of safety.





2nd Annual Positively Pink Luncheon


- The 2nd Annual Positively Pink
 Luncheon benefitted the Memorial
 Breast Cancer Center, raising \$20K for Memorial's Foundation
- Commissioners Harrison & Miller represented the Board and welcomed survivors and other guests
- Dr. Guaqueta, MCI's breast oncologist spoke about the importance of early detection and screenings







Improving Minority Maternity Outcomes - CBS Eye on Healthcare





Thank You





COMMUNITY RELATIONS COMMITTEE



WHY WE DO IT?



DEMOGRAPHIC PROFILE



Broward Population: 1,942,273

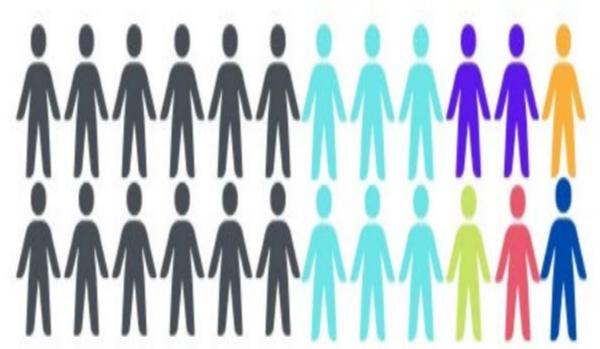
White: 56.8%

Black/African

American: 28.6%

Asian: 3.6%

Other: 3.5%



Native

American: 0.3%

Pacific

Islander: 0.1%

Two or more: 7.1%

RACIAL INEQUITIES IN MATERNAL & CHILD HEALTH





Racial Inequities in Maternal & Child Health



Non-white Mothers

12.5

White Mothers

6.4

34.0 Maternal Mortality (Rate per 100,000)
 13.7 Pre-term Birth (Rate per 100,000)
 7.7 Infant Mortality (Rate per 1,000)
 3.0

Low Birth Weight

(Percentage)

1 in 5 infants are born to a woman receiving inadequate prenatal care in Broward



Babies delivered to younger or older women have increased risk of premature birth, low birthweight & infant mortality



IMPROVING MINORITY MATERNITY OUTCOMES - CBS EYE ON HEALTHCARE





BLACK MATERNAL HEALTH



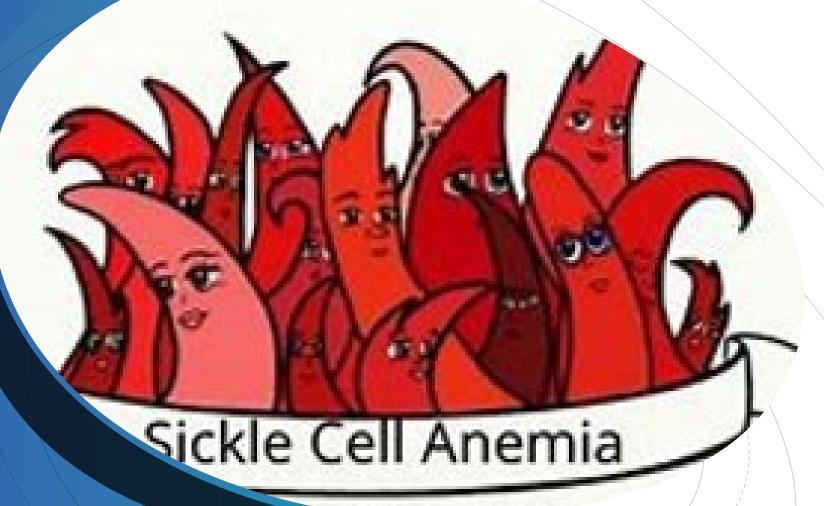
BLACK MATERNAL HEALTH STATISTICS	HYPERTENSION	HIGH RISK HEMORRHAGE
Total Number of Eligible Pregnant Women	65	11
Number of Women Educated on Pregnancy and Post Partum Warning Signs since May 16, 2022	65	11
Number of Deliveries	51	10
Women who transmitted BP readings timely, during post partum period (Day 1-14)	37	N/A
Number of BP monitors provided to those without a monitor	43	N/A
Scheduled Post-Partum Appointment. (HEDIS Metric- Timeliness to Post-partum care w/l (7-84 days)	45	8
Completed Post-Partum Appointment. (HEDIS Metric Timeliness to Post-partum care (7-84 days)	43 8 - have upcoming appointments	8



DEDICATED TO IMPROVING BLACK MATERNAL OUTCOMES AT MHS:

Todra Anderson-Rhodes, MHM CMO Tim Curtin, Executive Director CYS Laurie De Sabatino, OB APRN Dr. Tim Desantis, Chief OBGYN Dr. Jennifer Goldman, Chief MPC Dr. Randy Katz, Regional ED Director MHS Monica King, CEO Healthy Start Amanda Lopez, Team Leader CYS Jane Mccarthy, Director MRH Family Birthplace Maria Mendez, Healthy Start Team Leader Yani Quintana, Team Leader CYS Jennifer Reilly-Miller, DON MPC Dr. Joanne Richards, OBGYN Mary Roberts, Director MHW Family Birthplace Dr. Laurie Scott, Maternal Fetal Medicine Tammy Scott-Reese - Director Pop. Health Samantha Silver, Healthy Start Dorothy Stirrup, Healthy Start Gessy Targete, Director MHM Family Birthplace







SICKLE

SICKLE CELL VIDEO









MHS SICKLE CELL PROGRAM





➤ Hosted an Educational program focusing on Racial Bias for caregivers and the sickle cell community to celebrate Sickle Cell Awareness Month-Dr. Joy Ogunsile was our guest speaker.



- ➤ Sickle Cell Medical Director Dr. Joy Ogunsile started November 1st.
- ➤ Hosting a support group for Sickle Cell Caregivers with ASAP community Partner on Saturday November 19th.
- Construction of new medical home scheduled for March 2022.



- ➤ Health Coach completed **222** patient outreach encounters during October from the Sickle Cell Referral/ Follow up from the ED .
- Social Worker has met with 44 unduplicated Sickle Cell Warriors and provided social services support.
- Social Worker completed 92 encounters during the month of October to follow up and ensure linkage to social services were completed.





BREAST CANCER IN FLORIDA

WOMEN BLACK & WHITE BREAST CANCER



Cancer rate among Black Women in Florida

2019

109.1 per 100,000 for Black Women

129.1 per 100,00 for White women



Death Rate
Black Women is 27.6 %

VS

White Women is 19.3%





MAMMOGRAPHY FOR BLACK WOMEN





- > This program is aimed at increasing access and outreach for breast cancer screening.
- > Target uninsured black and brown women in our underserved communities.

340 women completed breast studies at Memorial Imaging Center

- 112 Screening Mammograms
- o 81 Diagnostic Mammograms
- o 120 Breast Ultrasounds
- o 9 MRI
- o 18 Biopsies
- 7 Positive Diagnosis



MEDICAL LEGAL AID PARTNERSHIP OUTCOMES



SDOH	Legal Matter	May	Jun	Jul	Aug	Sept
Income	Cash Assistance					
	Clothing					
	Consumer/Debt					
	Food Assistance					
	Health Insurance		1			
	Social Security Disability (SSI/SSDI)	3	0	3	3	2
Housing &	Homelessness				1	
	Housing (Tenant issues / Evictions, Mortgage,	2	1	1	3	2
	Utilities					
Education &	Education					
	Employment/Unemployment					
Legal Status	Immigration				3	1
	Veteran Issues					
Personal &	Family Law	1	1			
	HIV/AIDS					
	Safety/Domestic Violence					2
	Transportation					
Natural	*COVID-19 Related Issues	1	1	1	2	1

- 36 Total Referrals
- 34 Legal Consultation/Advise and Referrals to a service or resource
- 2 Other legal advice given or facts in cases that did not rise to the level of a legal matter.

(Attorney Vacancy since May 2022- Broward County Legal Aid providing interim attorney to manage referrals)

ADULT AND JDCH CHILDREN'S MOBILE HEALTH



JANUARY 1-2022 JULY 31, 2022	ENCOUNTERS	VACCINES GIVEN	COMMUNITY LOCATIONS
Pediatric Mobile	1,057	2,445 (various)	Girls and Boys Club, YMCA, Carver Ranches Library, West Park City Hall, OB Johnson Park LOCATIONS WILL CHANGE STARTING 2023
Adult Mobile	521	718 (COVID)	Dania Beach City Hall, West Park City Hall, Rebels Center, Faith Place Church Health Fair, Shirley Branca Park Health Fair





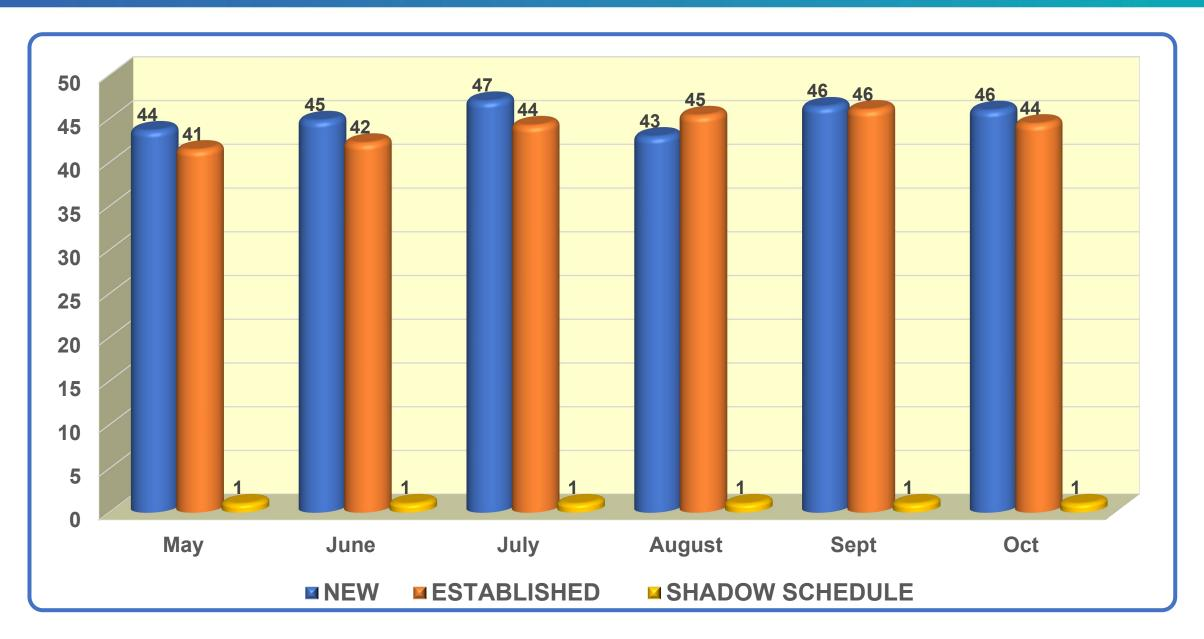


VALUABLE BASE



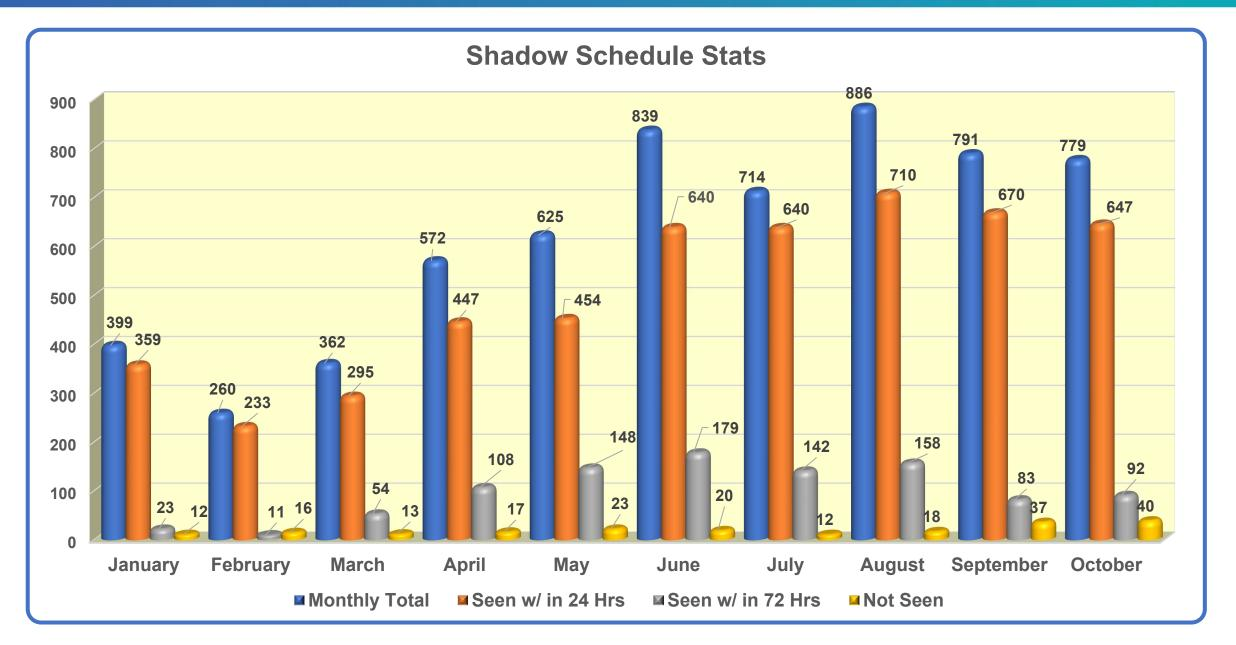
AVERAGE NEXT AVAILABLE APPOINTMENT DAYS – FY 2023





PATIENT EXPERIENCE







HOSPITAL CONTRIBUTION MARGIN

	FY 2016	FY 2017	FY 2018	FY 2019	FY 2020	FY 2021	FY 2022
Insured Membership	11,545	16,443	22,702	25,975	28,161	31,147	29,108
Uninsured Membership	8,383	7,148	6,287	6,651	6,895	3,974	2,852

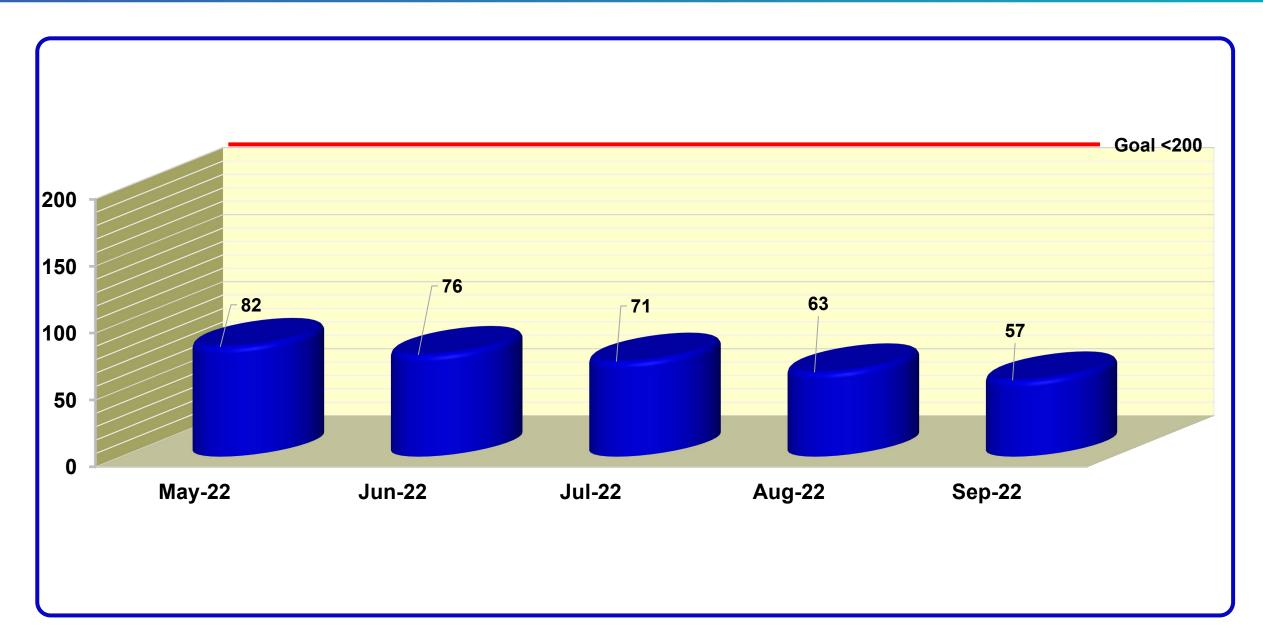
Loss from Practice Operations \$ (14,284,641) \$ (14,441,594) \$ (9,871,536) \$ (7,826,742) \$ (7,777,771) \$ (6,710,838) \$ (5,701,620)

Hospital Direct Margin - Insured	FY 201		FY 2016 FY 2017		FY 2018		FY 2019		FY 2020		FY 2021	FY 2022	
Inpatient	\$	4,251,891	\$	5,471,001	\$	8,833,901	\$	7,311,497	\$	9,608,708	\$	13,535,505	\$ 8,480,745
Observation	\$	524,292	\$	911,085	\$	941,313	\$	1,018,257	\$	1,602,463	\$	761,851	\$ 553,374
Emergency	\$	1,198,741	\$	1,216,462	\$	1,352,789	\$	1,282,956	\$	1,325,720	\$	1,050,308	\$ 1,183,416
Outpatient	\$	4,440,310	\$	3,137,644	\$	3,808,900	\$	4,799,372	\$	7,693,231	\$	10,852,364	\$ 8,345,577
Total Hospital Direct Margin - Insured	\$	10,415,234	\$	10,736,192	\$	14,936,903	\$	14,412,082	\$	20,230,122	\$	26,200,028	\$ 18,563,112

Hospital Direct Margin - Uninsured		FY 2016		FY 2017		FY 2018		FY 2019		FY 2020		FY 2021	FY 2022		
Inpatient	\$	(4,496,987)	\$	(4,596,377)	\$	(5,090,440)	\$	(5,339,946)	\$	(6,826,754)	\$	(5,358,471)	\$	(3,475,313)	
Observation	\$	(1,493,282)	\$	(1,357,191)	\$	(1,125,553)	\$	(1,805,106)	\$	(2,074,640)	\$	(1,065,354)	\$	(1,063,131)	
Emergency	\$	(846,380)	\$	(859,452)	\$	(877,222)	\$	(951,863)	\$	(1,237,914)	\$	(833,020)	\$	(783,191)	
Outpatient	\$	(5,824,125)	\$	(5,297,844)	\$	(5,178,465)	\$	(5,585,948)	\$	(5,591,794)	\$	(4,537,504)	\$	(3,671,916)	
Total Hospital Direct Margin - Uninsured	\$	(12,660,774)	\$	(12,110,864)	\$	(12,271,680)	\$	(13,682,863)	\$ ((15,731,102)	\$	(11,794,349)	\$	(8,993,551)	
Net of Insured vs. Uninsured	\$	(2,245,540)	\$	(1,374,672)	\$	2,665,223	\$	729,219	\$	4,499,020	\$	14,405,679	\$	9,569,561	

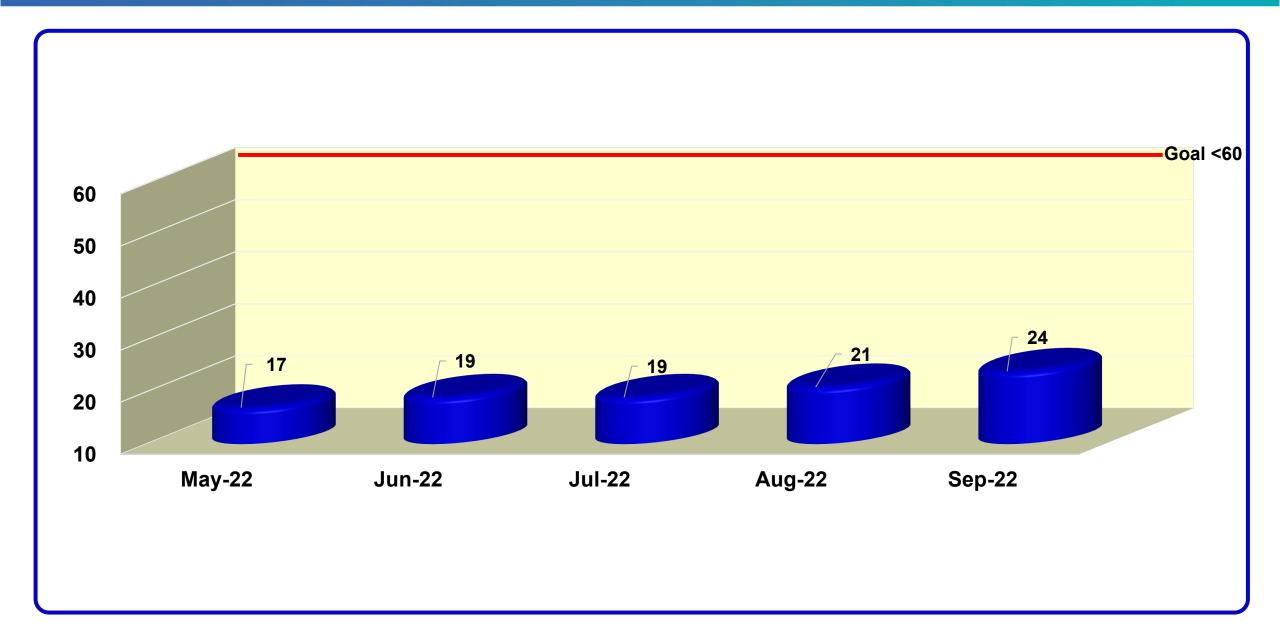
ER VISITS PER 1000





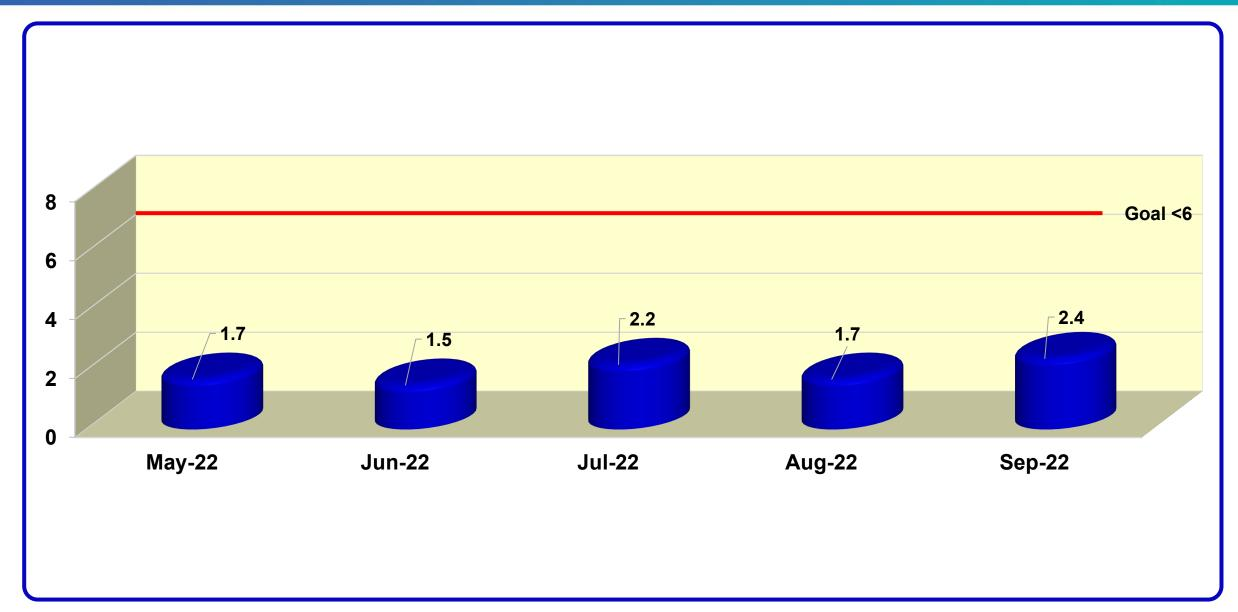
IP ADMISSIONS PER 1000





30 DAY IP READMISSIONS PER 1000





Our Locations



Aventura

20803 Biscayne Boulevard, Suite 201 Aventura, Florida 33180 954-276-5552

Dania Beach

140-A South Federal Highway Dania Beach, FL 33004 954-922-7606

Hallandale Beach

1750 E. Hallandale Beach Blvd Hallandale Beach, FL 33009 **954-276-9700**

East Hollywood

3700 Johnson Street Hollywood, FL 33021 **954-265-2550**

Hollywood

4105 Pembroke Road Hollywood, FL 33021 **954-265-8100**

Miramar Medical Office Building

1951 SW 172 Avenue, Suite 210 Miramar, FL 33029 **954-538-5670**

Miramar

6730 Miramar Parkway Miramar, FL 33023 **954-276-6600**

Monarch Lakes

12781 Miramar Parkway, Suite 1-202 Miramar, FL 33027 **954-276-1330**

West Miramar

10910 Pembroke Road Miramar, FL 33025 **954-276-1300**

Pembroke Pines

2217 N. University Drive Pembroke Pines, FL 33024 **954-883-8140**

Silver Lakes

17786 SW 2 Street Pembroke Pines, FL 33029 **954-276-1252**

ACCEPTING NEW PATIENTS!

To schedule an appointment call 954-276-5552



Community Services FY 23 – 2nd Quarter

- HEROs Healthcare Employees Reaching Out
- HITS Health Intervention with Targeted Services
- Senior and Family Services
- Community Youth Services



MEMORIAL HEROs

Healthcare Employees Reaching Out



Annual Backpack Drive - 907 donated backpacks







Employee Benevolence = Students are ready to learn



Healing the Sprit in Fort Myers







Employee Benevolence =Compassion for our West Coast neighbors





Thanksgiving Drive @ Washington Park









Total Heart Center - Food Drive 2022 - 46 Meal Bags

Employee Benevolence = A Happy Thanksgiving for 997 families









Health Intervention with Targeted Services

885 Persons Registered

- 164 Medicaid approved
- 163 Medicaid pending
- 111 MPC primary care approved
- 275 MPC primary care pending
- 212 SNAP approved
- 288 SNAP pending








<u>Program</u>	# Quarter	<u>Total</u>
ALLIES Program	33	437
CARES Program	11	456
Senior Partners	28	5,072
Total	72	5,965

5th Annual Mental Health Summit





Community Youth Services



Community Youth Services

CYS Participant Breakdown

Afterschool/Summer camps	466
Behavioral Health	5,496
> Family Strengthening	1,473

> Maternal	Child Health	2,989

Total FY 23	10,424
FY 22	7,573

Program Highlight – MOMS Mothers Overcoming Maternal Stress













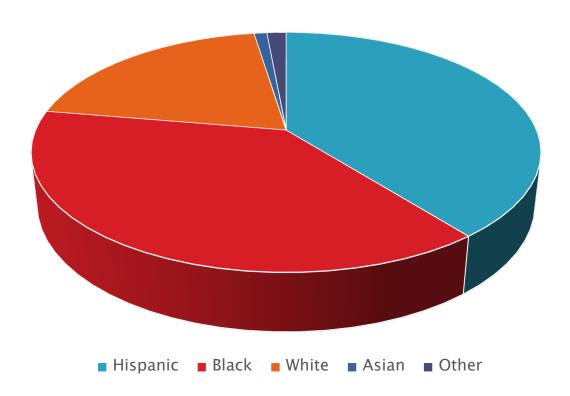


MOMS dads engaged in the program



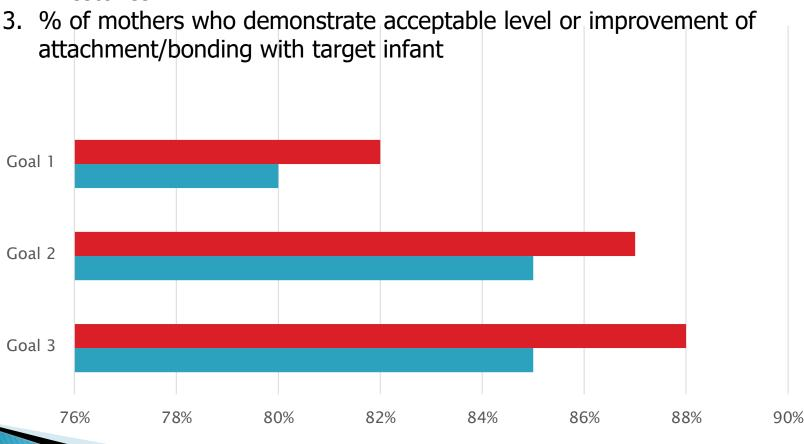
Outcomes (Oct 2021 – Sep 2022)

- Number served 206
- Hispanic 81
- Black 79
- White 41
- Asian 2
- Other 3



Performance Outcomes

- 1. % of mothers who participated in the program and reported fewer symptoms of depression and/or anxiety
- 2. % of infants and children scored within the range for developmental milestones



Achieved YTD Goal

New Community Programs

- Community Action Team (expansion)
- Emergency Room Navigators (expansion)

- West Park Families Matter (family preservation)
- Youth FORCE @ West Park